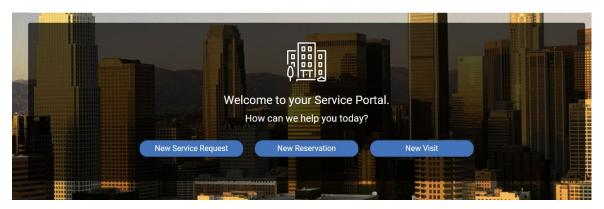
Multi-tenant Floor Procedures for Visitors

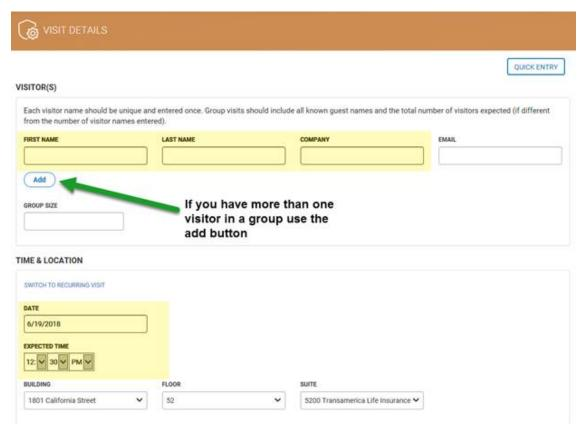
Angus Visitor Management System

"New Visit" feature on the Angus Anywhere Platform will replace the current visitor/guest procedures currently in place.

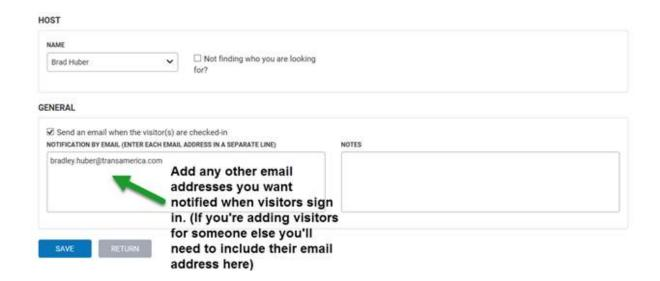


Procedure on how to submit a new work order for a "New Visit":

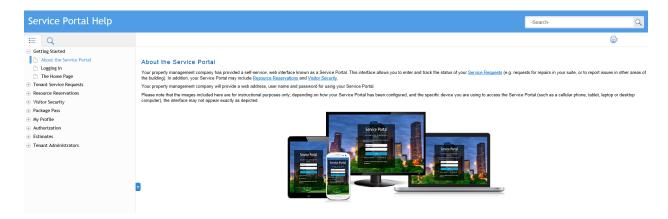
First, you will go to the home page
 (https://www.ng1.angusanywhere.com/Tenant/Trizec/Brookfield/Default.aspx) and click on a
 "New Visit" then you fill out the appropriate fields.



Make sure to enter the email address of the employee who will be notified on arrival to meet
the visitor in the lobby and escort them. By default, the login used to enter the information will
have their email address notified.



- Once submitted, your guest will receive an email with a PIN number. Upon arrival to the building, your guest will need to input the PIN number and the company name, to check-in at the Self Check-in kiosk in the lobby. The Self Check-in kiosk is located on the Lobby desk at the top of the elevator.
- When the guest has completed the **check-in process**, an email will be generated to notify the tenant and those you have selected to be notified, that your guest(s) has **arrived**.
- Security will direct **expected & unexpected guest(s)** to your floor.
- Please share this memo with your Executive Assistants, Receptionist, Administrative Assistants,
 HR and any other individuals in your office who are responsible for setting up guest and/or visitors to your space.
- Further instructions on the use of this new feature can be found in the Angus Service Portal
 Help page. Simply click the question mark next to your name in the upper right-hand corner of
 the webpage to be directed to the portal.



Brookfield strives to provide a safe and secure environment for Republic Plaza tenants. If you have any questions or concerns regarding this new procedure, please contact Byron McDaniel at 303.595.7029 or the Brookfield management office. 303.595.7000.